Indoor 802.11n 2x2:2 Wi-Fi Access Point



DATA SHEET



BENEFITS

AFFORDABLE ENTERPRISE PERFORMANCE

The R300 provides great performance with extended range at an affordable price point

KEEP EXISTING SWITCHES AND CABLES

Designed to operate on existing PoE switches and CAT 5e cabling to minimize costly upgrades.

MULTIPLE MANAGEMENT OPTIONS

Manage the R300 from the cloud, with on-premise physical/virtual appliances, or without a controller.

DISTICTIVE WI-FI PERFORMANCE

Extends coverage with patented BeamFlex™ adaptive antenna technology while mitigating interference by utilizing 64 directional antenna patterns.

AUTOMATE OPTIMAL THROUGHPUT

Improve performance automatically with ChannelFly and machine learning, which finds less congested Wi-Fi channels with dynamic RF channel selection.

MORE THAN WI-FI

Support services beyond Wi-Fi with <u>Ruckus</u> <u>IoT Suite</u>, <u>Cloudpath</u> security and onboarding software, <u>SPoT</u> Wi-Fi locationing engine, and SCI network analytics.

What's the difference between a small office and a crowded convention center floor? To the people in each of those spaces, a lot less than you might think. Small business users may be connecting in a less-crowded venue, but they're still using a wide range of devices and bandwidth-hungry cloud services. And they still expect to access latency-sensitive voice and video applications with consistent, reliable Wi-Fi connectivity, no matter where they roam.


The Ruckus R300 indoor access point delivers industry-leading 802.11n wireless performance and reliability for smaller venues at an affordable price. Unlike any other 802.11n wireless solution in its class, it includes patented Ruckus adaptive antenna and interference mitigation technologies found in our premier access points—in a package designed and priced for small businesses.

The R300 802.11n AP is an ideal solution for small enterprise sites, branch offices, and smaller restaurants and retail spaces. In practically any low-density indoor venue, you can get broader coverage, more reliable connections, and best-in-class 802.11n performance, without breaking the bank.

The R300 Wi-Fi AP incorporates patented technologies found only in the Ruckus Wi-Fi portfolio.


- Extended coverage with patented BeamFlex utilizing multi-directional antenna patterns.
- Improve throughput with ChannelFly, which dynamically finds less congested Wi-Fi channels to use.

Whether you're deploying ten or ten thousand APs, the R300 is also easy to manage through Ruckus' appliance, virtual and cloud management options.



SMALL LIGHTWEIGHT FORM FACTOR WITH BUILT IN MOUNTING OPTIONS FOR EASY DEPLOYMENT

The R300 installs and mounts seamlessly making it ideal for quick and effective set up in hotspot or retail applications.



ACCESS POINT ANTENNA PATTERN

Ruckus' BeamFlex adaptive antennas allow the R300 AP to dynamically choose among a host of antenna patterns (up to 64 possible combinations) in real-time to establish the best possible connection with every device. This leads to:

- Better Wi-Fi coverage
- Reduced RF interference

Traditional omni-directional antennas, found in generic access points, oversaturate the environment by needlessly radiating RF signals in all directions. In contrast, the Ruckus BeamFlex adaptive antenna directs the radio signals per-device on a packet by-packet basis to optimize Wi-Fi coverage and capacity in real-time to support high device density environments. BeamFlex operates without the need for device feedback and hence can benefit even devices using legacy standards.

Figure 1. Example of BeamFlex pattern

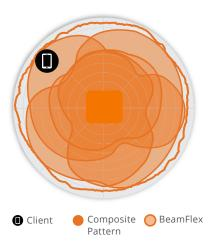


Figure 2. R300 2.4GHz Azimuth Antenna Patterns



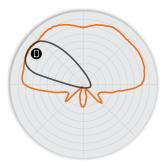
Figure 3. R300 5GHz Azimuth Antenna Patterns



Figure 4. R300 2.4GHz Elevation Antenna Patterns



Figure 5. R300 5GHz Elevation Antenna Patterns



Note: The outer trace represents the composite RF footprint of all possible BeamFlex antenna patterns, while the inner trace represents one BeamFlex antenna pattern within the composite outer trace.

WI-FI	
Wi-Fi Standards	• IEEE 802.11a/b/g/n/ac Wave 2
Supported Rates	 802.11ac: 6.5 to 867Mbps (MCS0 to MCS9, NSS = 1 to 2 for VHT20/40/80) 802.11n: 6.5 Mbps to 300Mbps (MCS0 to MCS15) 802.11a/g: 54, 48, 36, 24, 18, 12, 9, 6Mbps 802.11b: 11, 5.5, 2 and 1 Mbps
Supported Channels	• 2.4GHz: 1-13 • 5GHz: 36-64, 100-144, 149-165
МІМО	• 2x2 SU-MIMO
Spatial Streams	• 2 SU-MIMO
Channelization	• 20, 40MHz
Security	WPA-PSK, WPA-TKIP, WPA2 AES, 802.11i, Dynamic PSK WIPS/WIDS
Other Wi-Fi Features	WMM, Power Save, Tx Beamforming, LDPC, STBC, 802.11r/k/v Hotspot Hotspot 2.0 Captive Portal WISPr

RF		
Antenna Type	diversity • Adaptive ar	daptive antennas with polarization ntenna that provides up to 64 unique tterns per band
Antenna Gain (max)	3dBi for bo	th 2.4GHz & 5GHz
Peak Transmit Power (aggregate across MIMO chains)	• 2.4GHz: 260 • 5GHz: 24dE	==:::
Minimum Receive Sensitivity ¹	• -101dBm	
Frequency Bands	ISMU-NII-1U-NII-2AU-NII-2CU-NII-3	

2.4GHZ RECEIVE SENSITIVITY			
HT20 HT		40	
MCS0	MCS7	MCS0	MCS7
-94	-79	-93	-73

5GHZ RECEIVE SENSITIVITY			
VHT20		VHT40	
MCS0	MCS7	MCS0	MCS7
-89	-69	-93	-75

2.4GHZ TX POWER TARGET	
Rate	Pout (dBm)
MCS0 HT20, HT40	23
MCS7 HT20, HT40	18

5GHZ TX POWER TARGET	
Rate	Pout (dBm)
MCS0 HT20, HT40	21
MCS0 HT20, HT40	17

PERFORMANCE AND CAPACITY	
Peak PHY Rates	• 2.4GHz: 300Mbps • 5GHz: 300Mbps
Client Capacity	• Up to 256 clients per AP
SSID	• Up to 16 per AP

RUCKUS RADIO MANAGEMENT	
Antenna Optimization	• BeamFlex
Wi-Fi Channel Management	ChannelFly Background Scan Based
Client Density Management	Adaptive Band BalancingClient Load BalancingAirtime FairnessAirtime-based WLAN Prioritization
SmartCast Quality of Service	QoS-based schedulingDirected MulticastL2/L3/L4 ACLs
Mobility	SmartRoam
Diagnostic Tools	• SpeedFlex

NETWORKING	
Controller Platform Support	SmartZoneZoneDirectorStandalone
IP	• IPv4, IPv6
VLAN	802.1Q (1 per BSSID or dynamic per use based on RADIUS) VLAN Pooling Port-based
802.1x	Authenticator & Supplicant
Tunnel	• L2TP, GRE, Soft-GRE
Gateway and Routing	• NAT/DHCP
Policy Management Tools	Access Control ListsDevice FingerprintingRate Limiting

PHYSICAL INTERFACES	
Ethernet	• 1 x 2GbE port with PoE

¹ Rx sensitivity varies by band, channel width and MCS rate.

PHYSICAL CHARACTERISTICS	
Physical Size	• 13(L) x 13(W) x 2.8(H) cm • 5.1(L) x 5.1(W) x 1.1(H) in
Weight	• 215g • 7.58oz
Mounting	Wall, Drop ceiling, Desk Secure bracket (sold separately)
Physical Security	Hidden latching mechanism Kensington lock T-bar Torx
Operating Temperature	• 0°C (32°F) to 40°C (104°F)
Operating Humidity	• Up to 95%, non-condensing

POWER ²	
Power Supply	Maximum Power Consumption
802.3af	• 9.7W
DC input 12 VDC 10A	• 8.4W

CERTIFICATIONS AND COMPLIANCE	
Wi-Fi Alliance ³	• Wi-Fi CERTIFIED™ a, b, g, n, ac • Passpoint®, Vantage
Standards Compliance ⁴	 EN 60950-1 Safety EN 60601-1-2 Medical EN 61000-4-2/3/5 Immunity EN 50121-1 Railway EMC EN 50121-4 Railway Immunity IEC 61373 Railway Shock & Vibration UL 2043 Plenum EN 62311 Human Safety/RF Exposure WEEE & ROHS ISTA 2A Transportation

SOFTWARE AND SERVICES	
Location Based Services	• SPoT
Network Analytics	SmartCell Insight (SCI)
Security and Policy	Cloudpath

ORDERING INFORMATION	
901-R300-XX02	Concurrent dual band 802.11n AP, no power adapter

See Ruckus price list for country-specific ordering information. Warranty: Sold with a limited lifetime warranty. For details see: http://support.ruckuswireless.com/warranty.

OPTIONAL ACCESSORIES	
902-0118-0000	Secure Mounting Bracket for ZoneFlex R300. Mounts to hard wall/ceiling, pole, and truss. Includes security screws (Torx & Phillips)
902-0173-XXYY	Power Adapter, AC/DC wall plug,100-240Vac 50/60Hz (XX can be US, EU, AR, AU, BR, CN, IN, KR, SA, UK, UN)
902-0162-XXYY	PoE injector (sold in quantities of 10 or 100); (XX can be US, EU, UK, AU, CH, or IN)

PLEASE NOTE: When ordering Indoor APs, you must specify the destination region by indicating -US, -WW, or -Z2 instead of XX. When ordering PoE injectors or power supplies, you must specify the destination region by indicating -US, -EU, -AU, -BR, -CN, -IN, -JP, -KR, -SA, -UK, or -UN instead of -XX

Copyright © 2018 Ruckus Networks, an ARRIS company. All rights reserved. No part of this content may be reproduced in any form or by any means or used to make any derivative work (such as translation, transformation, or adaptation) without written permission from Ruckus Networks ("Ruckus"). Ruckus reserves the right to revise or change this content from time to time without obligation on the part of Ruckus to provide notification of such revision or change.

The Burkus Ruckus Wiseless Buskus Networks (Such as Such as Suc

The Ruckus, Ruckus Wireless, Ruckus logo, Big Dog design, BeamFlex, ChannelFly, Edgelron, Fastlron, HyperEdge, ICX, IronPoint, OPENG, and Xclaim and trademarks are registered in the U.S. and other countries. Ruckus Networks, Dynamic PSK, MediaFlex, Simply Better Wireless, SmartCast, SmartCell, SmartMesh, SpeedFlex, Unleashed, and ZoneDirector are Ruckus trademarks worldwide. Other names and brands mentioned in these materials may be claimed as the property of others.

Ruckus provides this content without warranty of any kind, implied or expressed, including, but not limited to, the implied warranties of merchantability and fitness for a particular purpose. Ruckus may make improvements or changes in the products or services described in this content at any time. The capabilities, system requirements and/or compatibility with third-party products described herein are subject to change without notice.



350 West Java Dr., Sunnyvale, CA 94089 USA

 $^{^{\}rm 2}\,{\rm Max}$ power varies by country setting, band, and MCS rate.

³ For complete list of WFA certifications, please see Wi-Fi Alliance website.

⁴ For current certification status, please see price list.